



Recruitment trends and employers' needs: State Snapshot update

Western Australia

Release date: 27 March 2025

This snapshot provides information about trends in employers' recruitment experiences and future staffing outlook. Information on this page is sourced from the online job advertisements measured by the Internet Vacancy Index (IVI).

Internet vacancies, headline figures, Western Australia, February 2025

Job advertisement count

Change over the month

Change since Feb-24

26,225

↓ -2.6%

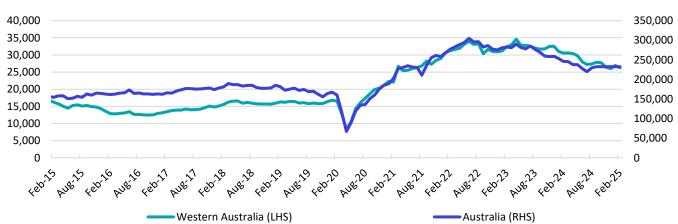
↓ -14.1%

seasonally adjusted count

(or -706 job advertisements)

(or -4,319 job advertisements)

Number of online job advertisements over the ten years to February 2025



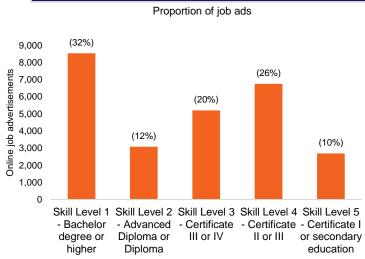
Source: Jobs and Skills Australia (JSA), Internet Vacancy Index (IVI), seasonally adjusted data, February 2025





Source: JSA, IVI, seasonally adjusted data, Feb-2025

Job demand by skill level



Source: JSA, IVI, seasonally adjusted data, Feb-2025

Insights from the Recruitment Experiences and Outlook Survey

Western Australia

Information on this page is based on the Recruitment Experiences and Outlook Survey, which is an ongoing survey of employers across Australia run by JSA. The survey collects insights on a range of topics, including recruitment activity, recruitment difficulty and employers' future staffing expectations. Data are for the year to February 2025, unless otherwise indicated.

Recruitment activity and experiences

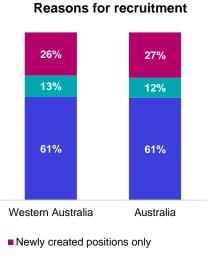
In Western Australia, there were 1,581 responding employers in the 12 months to February 2025, of whom 51% were recruiting or had recruited over the past month. Of these recruiting businesses, 50% had difficulty recruiting. By comparison, 44% of employers were recruiting in Australia over the same period, of whom 51% had difficulty recruiting.

Employers in Western Australia were most likely to report the following reasons for recruitment difficulty:

- · Lack of suitable applicants
- · Undesirable working conditions/hours
- Applicants lack experience
- Applicants lack technical skills.

A chart showing reasons for recruitment for Western Australia and Australia is included to the right.

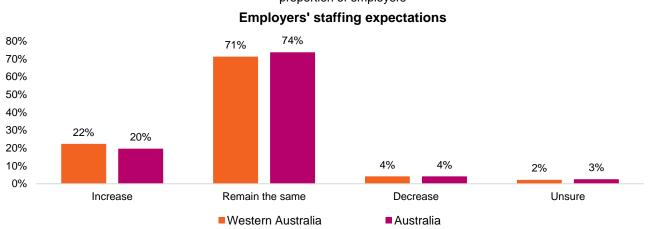
Note: employers can select multiple reasons for recruitment difficulty.



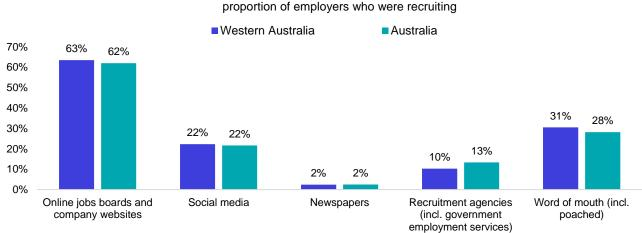
- Both newly created positions and turnover
- Positions due to turnover only

Staffing outlook for coming months

proportion of employers



Recruitment methods



Note: employers can select multiple methods of recruitment.

Due to small sample sizes for data for the territories, caution should be exercised interpreting these results. Weighted data are used for Western Australia and Australia. Number of responses for each item varies depending on whether employers recruited or not. Reasons for recruitment difficulty data are only available for employers who have completed recruitment.