



Recruitment trends and employers' needs: Regional Snapshot update

Sydney North and West

Release date: 27 March 2025

This snapshot provides information about trends in employers' recruitment experiences and future staffing outlook. Information on this page is sourced from the online job advertisements measured by the Internet Vacancy Index (IVI).

Internet vacancies, headline figures, Sydney North and West ER, Februrary 2025

Job advertisement count

Change over the month

Change since Feb-24

11,267

↓ -5.2%

↓ -14.0%

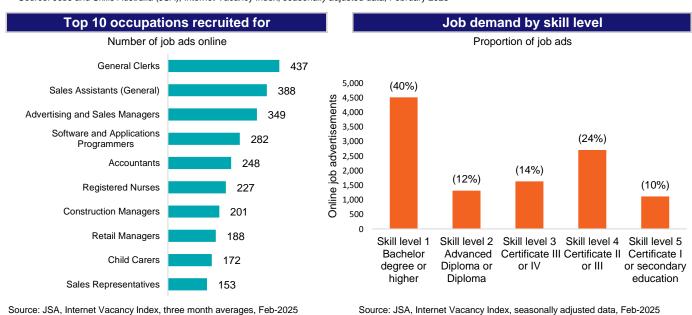
seasonally adjusted count

(or -621 job advertisements)

(or -1,838 job advertisements)



Source: Jobs and Skills Australia (JSA), Internet Vacancy Index, seasonally adjusted data, February 2025



Insights from the Recruitment Experiences and Outlook Survey

Sydney North and West

Information on this page is based on the Recruitment Experiences and Outlook Survey, which is an ongoing survey of employers across Australia run by JSA. The survey collects insights on a range of topics, including recruitment activity, recruitment difficulty and employers' future staffing expectations. Data are for the year to February 2025, unless otherwise indicated.

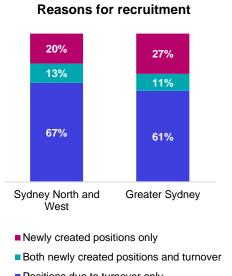
Recruitment activity and experiences

In Sydney North and West, there were 417 responding employers in the 12 months to February 2025, of whom 39% were recruiting or had recruited in the past month. Of these recruiting businesses, 46% had difficulty recruiting. By comparison, 40% of employers were recruiting in Greater Sydney over the same period, of whom 49% had difficulty recruiting.

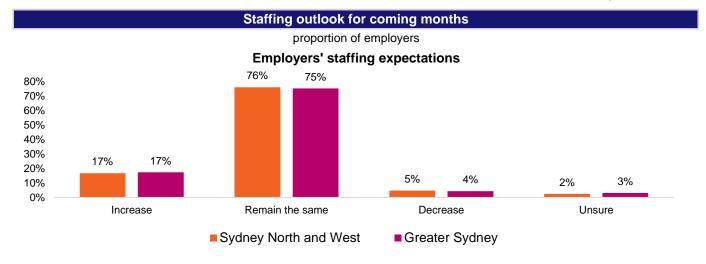
Employers in Sydney North and West were most likely to report the following reasons for recruitment difficulty:

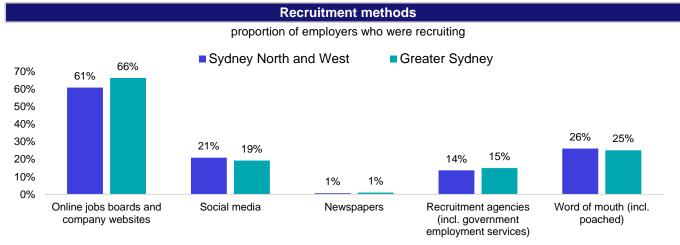
- · Lack of suitable applicants
- · Undesirable working conditions/hours
- · Applicants lack experience
- · Applicants lack technical skills.

A chart showing reasons for recruitment for Sydney North and West and Greater Sydney is included to the right.



■ Positions due to turnover only





Note: employers can select multiple methods of recruitment.

Due to small sample sizes for regional data, caution should be exercised interpreting these results. Unweighted data are used for Sydney North and West, while weighted data are used for Greater Sydney. Number of responses for each item varies depending on whether employers recruited or not. Reasons for recruitment difficulty data are only available for employers who have completed recruitment.