



Recruitment trends and employers' needs: Regional Snapshot update

North and North Western Tasmania

Release date: 27 March 2025

This snapshot provides information about trends in employers' recruitment experiences and future staffing outlook. Information on this page is sourced from the online job advertisements measured by the Internet Vacancy Index (IVI).

Internet vacancies, headline figures, North and North Western Tasmania ER, Februrary 2025

Job advertisement count

Change over the month

Change since Feb-24

1,343

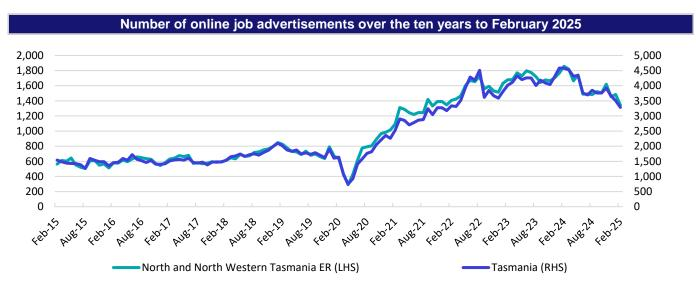
↓ -9.5%

↓ -27.7%

seasonally adjusted count

(or -142 job advertisements)

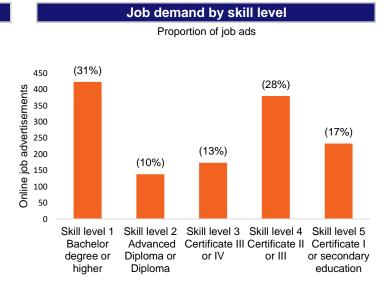
(or -514 job advertisements)



Source: Jobs and Skills Australia (JSA), Internet Vacancy Index, seasonally adjusted data, February 2025



Source: JSA, Internet Vacancy Index, three month averages, Feb-2025



Source: JSA, Internet Vacancy Index, seasonally adjusted data, Feb-2025

Insights from the Recruitment Experiences and Outlook Survey

North and North Western Tasmania

Information on this page is based on the Recruitment Experiences and Outlook Survey, which is an ongoing survey of employers across Australia run by JSA. The survey collects insights on a range of topics, including recruitment activity, recruitment difficulty and employers' future staffing expectations. Data are for the year to February 2025, unless otherwise indicated.

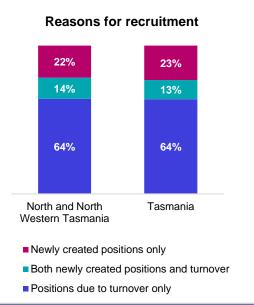
Recruitment activity and experiences

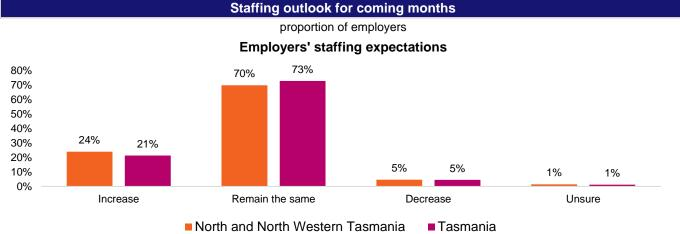
In North and North Western Tasmania, there were 471 responding employers in the 12 months to February 2025, of whom 49% were recruiting or had recruited in the past month. Of these recruiting businesses, 51% had difficulty recruiting. By comparison, 47% of employers were recruiting in Tasmania over the same period, of whom 47% had difficulty recruiting.

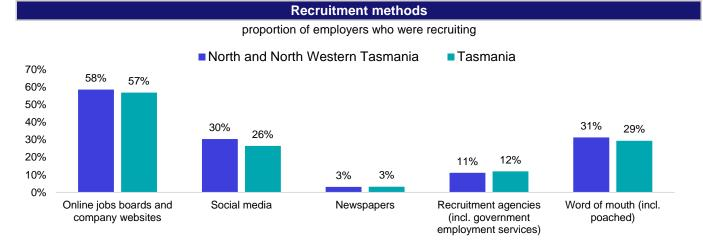
Employers in North and North Western Tasmania were most likely to report the following reasons for recruitment difficulty:

- · Lack of suitable applicants
- · Undesirable working conditions/hours
- · Lack of applicants
- · Location, eg remote or regional.

A chart showing reasons for recruitment for North and North Western Tasmania and Tasmania is included to the right.







Note: employers can select multiple methods of recruitment.

Due to small sample sizes for regional data, caution should be exercised interpreting these results. Unweighted data are used for North and North Western Tasmania, while weighted data are used for Tasmania. Number of responses for each item varies depending on whether employers recruited or not. Reasons for recruitment difficulty data are only available for employers who have completed recruitment.