



Recruitment trends and employers' needs: Regional Snapshot update

Wide Bay and Sunshine Coast, September 2023

Release date: 27 October 2023

This snapshot provides information about trends in employers' recruitment experiences and future staffing outlook. Information on this page is sourced from the online job advertisements measured by the Internet Vacancy Index (IVI).

Internet vacancies, headline figures, Wide Bay and Sunshine Coast ER, September 2023

Job advertisement count

Change over the month

Change since Sep-22

4,747

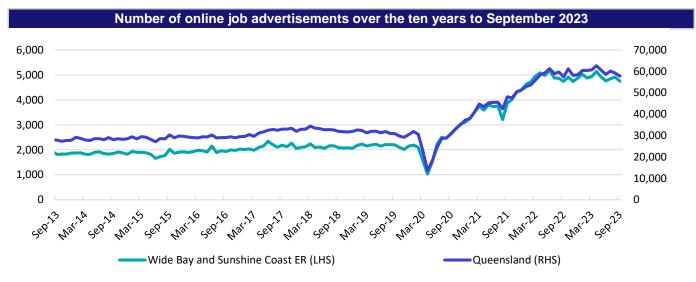
↓ -3.5%

个 0.1%

seasonally adjusted count

(or -170 job advertisements)

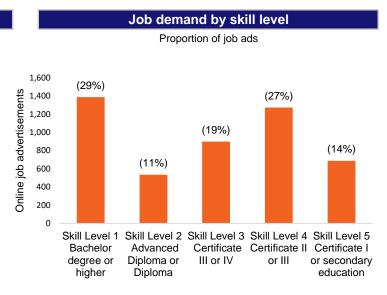
(or 4 job advertisements)



Source: Jobs and Skills Australia (JSA), Internet Vacancy Index, seasonally adjusted data, Sep-2023







Source: JSA, Internet Vacancy Index, seasonally adjusted data, Sep-2023

Insights from the Recruitment Experiences and Outlook Survey

Wide Bay and Sunshine Coast

Information on this page is based on the Recruitment Experiences and Outlook Survey, which is an ongoing survey of employers across Australia run by JSA. The survey collects insights on a range of topics, including recruitment activity, recruitment difficulty and employers' future staffing expectations. Data are for the year to September 2023, unless otherwise indicated.

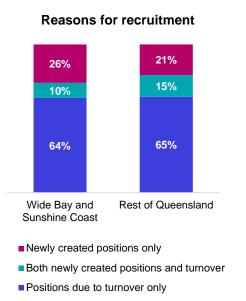
Recruitment activity and experiences

In Wide Bay and Sunshine Coast, there were 333 responding employers in the 12 months to September 2023, of whom 50% were recruiting or had recruited in the past month. Of these recruiting businesses, 65% had difficulty recruiting. By comparison, 57% of employers were recruiting in Rest of Queensland over the same period, of whom 65% had difficulty recruiting.

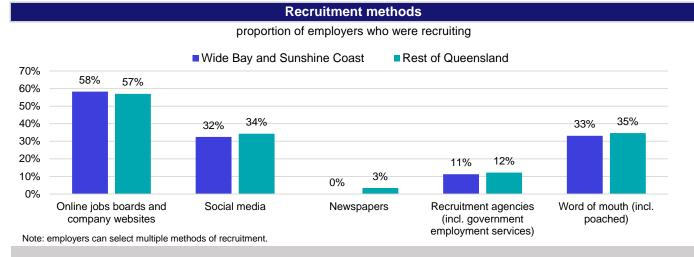
Employers in Wide Bay and Sunshine Coast were most likely to report the following reasons for recruitment difficulty:

- · Undesirable working conditions/hours
- · Lack of suitable applicants
- · Lack of applicants
- · Applicants lack technical skills.

A chart showing reasons for recruitment for Wide Bay and Sunshine Coast and Rest of Queensland is included to the right.



Staffing outlook for coming months proportion of employers **Employers' staffing expectations** 80% 72% 69% 70% 60% 50% 40% 24% 24% 30% 20% 4% 3% 10% 2% 2% 0% Increase Remain the same Unsure Decrease ■ Rest of Queensland ■Wide Bay and Sunshine Coast



Due to small sample sizes for regional data, caution should be exercised interpreting these results. Unweighted data are used for Wide Bay and Sunshine Coast, while weighted data are used for Rest of Queensland. Number of responses for each item varies depending on whether employers recruited or not. Reasons for recruitment difficulty data are only available for employers who have completed recruitment.