



Recruitment trends and employers' needs: Regional Snapshot update

Ballarat, September 2023

Release date: 27 October 2023

This snapshot provides information about trends in employers' recruitment experiences and future staffing outlook. Information on this page is sourced from the online job advertisements measured by the Internet Vacancy Index (IVI).

Internet vacancies, headline figures, Ballarat ER, September 2023

Job advertisement count

Change over the month

Change since Sep-22

1,339

↓ -7.1%

↓ -3.3%

seasonally adjusted count

(or -103 job advertisements)

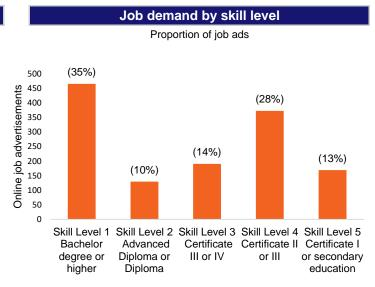
(or -46 job advertisements)



Source: Jobs and Skills Australia (JSA), Internet Vacancy Index, seasonally adjusted data, Sep-2023



Source: JSA, Internet Vacancy Index, three month averages, Sep-2023



Source: JSA, Internet Vacancy Index, seasonally adjusted data, Sep-2023

Insights from the Recruitment Experiences and Outlook Survey

Ballarat

Information on this page is based on the Recruitment Experiences and Outlook Survey, which is an ongoing survey of employers across Australia run by JSA. The survey collects insights on a range of topics, including recruitment activity, recruitment difficulty and employers' future staffing expectations. Data are for the year to September 2023, unless otherwise indicated.

Recruitment activity and experiences

In Ballarat, there were 85 responding employers in the 12 months to September 2023, of whom 58% were recruiting or had recruited in the past month. Of these recruiting businesses, 73% had difficulty recruiting. By comparison, 49% of employers were recruiting in Rest of Victoria over the same period, of whom 72% had difficulty recruiting.

Employers in Ballarat were most likely to report the following reasons for recruitment difficulty:

- · Lack of applicants
- · Applicants lack technical skills
- · Lack of suitable applicants
- · Location, eg remote or regional.

A chart showing reasons for recruitment for Ballarat and Rest of Victoria is included to the right.

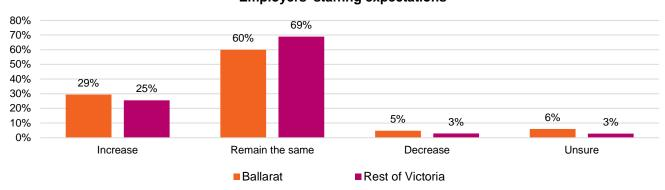


■ Positions due to turnover only

Staffing outlook for coming months

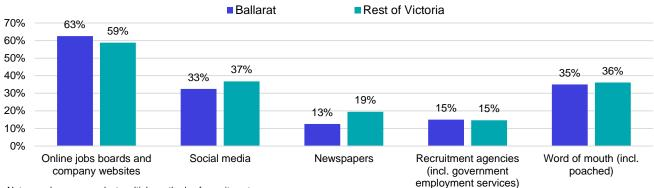
proportion of employers

Employers' staffing expectations



Recruitment methods

proportion of employers who were recruiting



Note: employers can select multiple methods of recruitment.

Due to small sample sizes for regional data, caution should be exercised interpreting these results. Unweighted data are used for Ballarat, while weighted data are used for Rest of Victoria. Number of responses for each item varies depending on whether employers recruited or not. Reasons for recruitment difficulty data are only available for employers who have completed recruitment.