

## Labour Market Data Dashboard Australia

## Data current as at 20 April 2023

## Refer to source notes for data reference periods

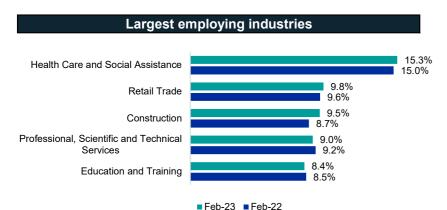
This Labour Market Data Dashboard provides a summary of the key indicators for the Australian labour market. Dashboards at the state, territory and Employment Region levels are also available.

Labour market summary table												
	Employed persons			Unemployed persons			Unemployment rate		Participation rate		Youth unemployment rate	
	Mar-23 ('000)	Mar-22 ('000)	Change (%)	Mar-23 ('000)	Mar-22 ('000)	Change (%)	Mar-23 (%)	Mar-22 (%)	Mar-23 (%)	Mar-22 (%)	Mar-23 (%)	Mar-22 (%)
Australia	13,884.4	13,446.7	3.3	507.0	548.4	-7.5	3.5	3.9	66.7	66.4	7.8	8.3

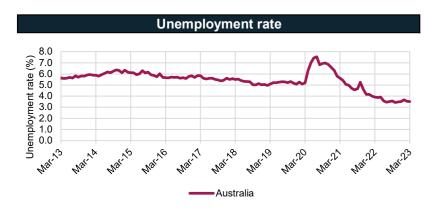
Source: ABS, Labour Force Survey, seasonally adjusted data, Mar-23



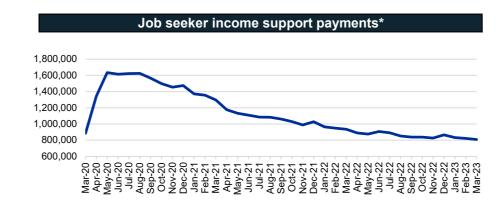
Source: ABS, Labour Force Survey, seasonally adjusted data, Mar-23




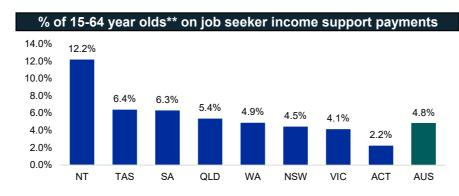
Source: ABS, Labour Force Survey, Detailed, seasonally adjusted data, Feb-23 quarter



Source: ABS, Labour Force Survey, seasonally adjusted data, Mar-23



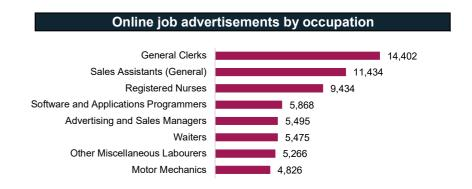




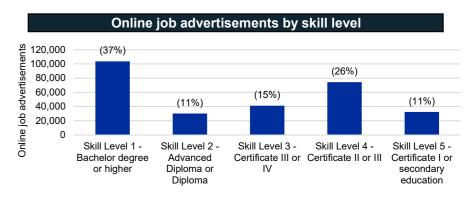
Source: Department of Social Services, JobSeeker and Youth Allowance (other) payment recipients, data.gov.au, Mar-23; ABS, Estimated Resident Population (ERP), Jun-22



Source: Jobs and Skills Australia, Internet Vacancy Index, seasonally adjusted data, Mar-23



Source: Jobs and Skills Australia, Internet Vacancy Index, seasonally adjusted data, Mar-23



Source: Jobs and Skills Australia, Internet Vacancy Index, seasonally adjusted data, Mar-23

Notes: \* With the cessation of jobactive and the commencement of Workforce Australia, caseload data is temporarily unavailable. Department of Social Services (DSS) data on job seeker income support payments has been included instead. Note that not everyone in receipt of income support is on the caseload. Job seeker payments include those who are in receipt of either JobSeeker (aged 22 and over but under the Age Pension qualifying age) or Youth Allowance (other) payments (those aged 16 to 21). Data are published on data.gov.au. \*\*ERP estimates are only available by standard 5 year age groups. For further information about the data, refer to the Employment Region Labour Market Dashboards data sources and quality document on labourmarketinsights.gov.au or jobsandskills.gov.au. For enquiries related to this dashboard, contact RegionalWorkforceAssessment@jobsandskills.gov.au.